

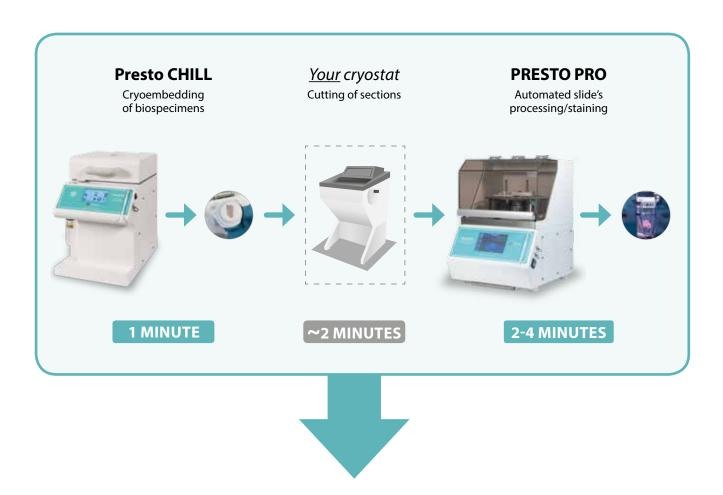


PRESTO PRO

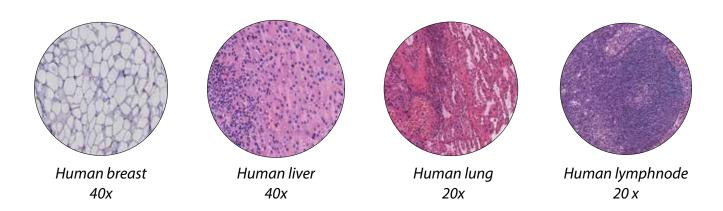
Innovative processor/stainer for frozen sections of permanent-like quality

THE PRESTO TECHNOLOGY: PRESTO PRO

The goal of frozen sections permanent-like quality can be achieved by combining the advanced cryoembedding technology of the **Presto CHILL** unit, with the performance of the **PRESTO PRO** automatic processor/stainer.



From fresh biospecimens to six stained frozen sections of permanent-like quality in less than 10 minutes.



THE FINAL STEP TOWARDS FROZEN SECTIONS OF PERMANENT-LIKE QUALITY

Conventional frozen sections provide a short turnaround time of 15-20 minutes, but with the disadvantage of a lower diagnostic quality with respect to paraffin sections due to cryoembedding artifacts and the variability of staining protocols. One of the main reasons for their lower quality, versus a FFPE section, is that frozen sections are only stained while FFPE sections are first processed (fixation + dehydration + clearing) and subsequently stained. It is now possible to produce frozen sections with a permanent-like quality by combining the artifact-free freezing of tissues of the PrestoChill unit with the outstanding features of the all-new PRESTO PRO processing/staining unit. PRESTO PRO is an innovative benchtop processor/ stainer for high-quality frozen sections. It features a standardized approach to processing the slide with FineFIX (European Patent EP 1455174B1 - US patent US 20050074422), a patented Milestone solution, followed by fully automated staining protocols.




The new PRESTO PRO processor/stainer

NO COMPARISON WITH AN AUTOMATIC CONVENTIONAL OR MANUAL STAINER

- PRESTO PRO is a slide processor combined with an automated stainer.
- Standardized, optimized staining results are obtained independently from the operator's skills.
- The **fully programmable protocols** fit every tissue and/or pathologist's requirement.
- The reagents can be totally managed and controlled.
- It is an **open system**. Besides FineFIX, all the other reagents used are <u>your own</u> reagents.
- It is safe: **xylene is not required**. Isopropanol is its substitute.
- A fully **downloadable documentation** is available for each run.

THE UNIQUE PROCESSING/STAINING SETUP OF THE PRESTO PRO




Preheated (37°C) FineFix solution for the simultaneous specimen fixation, dehydration and clearing. FineFix is a formalin-free, ethanol-based (70%) solution, ideal for histological applications and molecular studies.

SIMPLE. INTUITIVE OPERATION MAKES EVERYONE AN EXPERT



Position the slide rack over the FineFIX processing vessel.



Press START.



Close the cover.



After 2'17" in high quality mode (in 3'51" in ultra-quality mode) six slides are processed/stained, ready for coverslipping and examination.

NEW FEATURE: PRESTO PRO WITH CONTINUOUS LOADING


A new feature to increase throughput for high volume frozen sections labs. Simply install a double arm to the PRESTO PRO carousel and the unit is ready for operation. Loading of a new rack can start every 1'45".



Select "Continuous Loading".



2 Load first rack in FineFIX container.



3 After 1'45" load the second rack in the FineFIX container.



4 After 2'17" the first rack is ready for coverslipping.



5 After 4' from the start of the first rack, the second rack is ready for coverslipping.



FULLY AUTOMATED PROCESSING PLUS STAINING TIMES FOR 6 SLIDES

SINGLE ARM

High quality protocol: 2'17" for six slides High quality throughput: 144 slides/hour (average of 5 minutes for 12 slides = 144 slides every 60 minutes)

Ultra quality protocol: 3'50" for six slides Ultra quality throughput: 90 slides/hour (average of 8 minutes for 12 slides = 90 slides every 60 minutes)



HIGH-QUALITY PROTOCOL



ULTRA-QUALITY PROTOCOL

DOUBLE ARM CONTINUOUS MODE LOADING

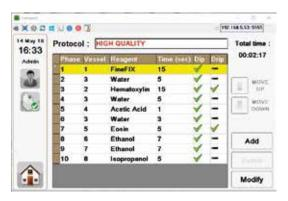
High quality protocol: 2'20" for six slides High quality throughput: 190 slides/hour (average of 18'30" for 60 slides = 194 slides every 60 minutes)



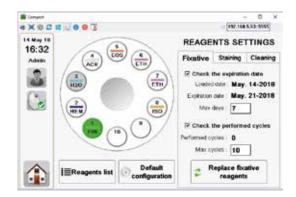
CONTINUOUS MODE HIGH-QUALITY PROTOCOL

FIRST RACK SECOND RACK

EASILY OPERATED



The operator can easily set protocols to fit lab's requirements.



User-friendly intuitive software.

BIBLIOGRAPHY ON PRESTO TECHNOLOGY


- "Next Generation Frozen." Gerhard Seitz. Dept of Pathology Klinikum Bamberg.
- •"Cryoembedder, automatic processor/stainer, liquid nitrogen freezing and manual staining for frozen section examination."
- "A comparative study." Renne SL et al. Dept of Pathology fondazione IRCCS Istituto Nazionale dei Tumori, Milan, Italy.
- "Comparación del sistema PrestoCHILL™ frente al de congelación en criostato, en el estudio de la biopsia renal." M. Manase' et al Servicio de Anatomia. Hospital General Universitari de Castelló.
- "Valorizacion de biopsias de rinones de donante previo al transplante renal. Comparacion y validez de diferentes metodos de congelacion." Ana Mzrquez Lillo et al Dpto de Anatomia patologica. HU Fundaction Jiminez Diaz Quiron Salud.
- "Freezing skin tissue in Mohs Micrographic Surgery using PrestoCHILL." V.C. Villaverde et al, Hospital De Cruces Bilbao, Spain.
- "Mohs and the benefit of new embedding and staining systems." Guy orchard, St.Thomas Hospital, London, UK.

TECHNICAL SPECIFICATIONS

- Processor/Stainer for up to 6 slides
- 4,3" touchscreen terminal, 1 USB port
- Weight: 42Kg (92.6 lbs)
- -Power supply: 230V~50/60Hz or 115V~60Hz (180W)
- Dimensions:

Height: 61,5 cm (24.2") (with opened cover 86 cm / 33.8")

Width: 44 cm (17.3") Depth: 52,5 cm (20.6")



Headquarters

MILESTONE Srl Via Fatebenefratelli, 1/5 24010 Sorisole (BG) - Italy Tel: +39 035 4128264 Fax: +39 035 575498

email: marketing@milestonemedsrl.com

US Operations

MILESTONE MEDICAL TECHNOLOGIES, INC. 6475 Technology Avenue
Suite F, Kalamazoo, MI 49009 - USA
Tel: 269-488-4950 - Toll-free: 866-995-5300
Fax: 269-488-4949
email: info@milestonemed.com